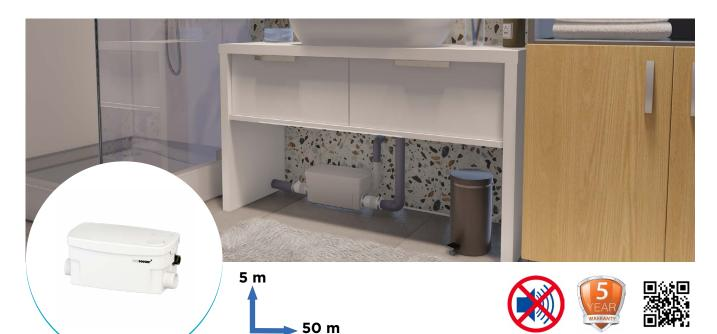


Sanishower +





PRODUCT BENEFITS

- Pump suitable for shower trays
- Versatile unit with inlets on each side
- Low activation level
- Small pump that can be easily hidden from view

CONNECTIONS

- 🔶 Discharge diameter ext. : 22/32 mm
- → External inlet diameter : 40 mm



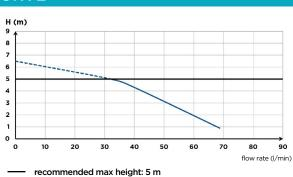
TECHNICAL FEATURES

Number of inlets	2
External inlet diameter	40 mm
Discharge diameter ext.	22/32 mm
Max. incoming temperature	35°C
Min. shower tray height	120 mm
Activation level	65 mm
Voltage / Frequency	220-240 V / 50-60 Hz
Motor power	250 W
IP Rating	IP44
Electrical class	I
Noise level	40 dB(A)
Identification and logistics	
Gross weight	5 kg
EAN code	3308815074030
Product code	6043

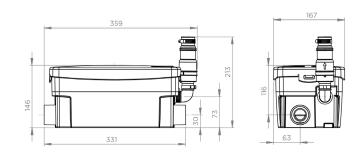
PACK CONTAINS

Sanishower +, non-return valve, connectors, activated carbon filter included to neutralise odours.

CURVE



DIMENSIONS



www.saniflo-pumpshop.co.uk

telephone: 0118 9821 555